


The Demonstration School of Suan Sunandha Rajabhat University

## ART15101 Primary 5

Academic Year 1/2021

Unit 1 wonderful human Unit 2 cozy home Unit 3Thai local goods



Compiled by: Aj. Pawinee Sorawech

Name.....

P. 5/ ..... No .....

#### Preface

Art subjects using integrated learning management content of the subject group. It is a subject that empowers learning, communication and applying in everyday life. This will help students to develop communication skills to convey ideas to others to be able to understand what they are communicating effectively Therefore, art subject this issue, the teacher focuses on promoting a wide variety of learning for efficiency. Put to use in daily life Continue to have quality

Pawinee Sorawech

## CONTENTS

Preface	2
Course Outline	4
Element of art	6
vocabulary for art	10
Works Activities Unit 1 wonderful human	15
Works Activities Unit 2 cozy home	
Works Activities Unit 3Thai local goods	23
Student behavior assessment sheet	
Bibliography	27
Author biography	



## Course Outline Primary 5

#### ART15101

Study, search, observe, lecture, debate, tell, identify, analyze, compare, create, practice timing, position of things in the environment. And visual arts Difference between visual arts Created with different materials and methods Draw pictures using techniques of light, shadows, weight, and color castes with emphasis on the placement of things in the picture. And interpreting their own visual arts The benefits and values of visual arts that affect the lives of people in society. Characteristics and styles of visual arts works in learning centers or art exhibitions. Visual arts that reflect local culture and wisdom Knowledge building process to see the value and importance of Visual arts that affect the lives of people in society. Characteristics and styles of visual arts that affect the lives of people in society. Characteristics and styles of visual arts that affect the lives of people in society. Characteristics and styles of visual arts that affect the lives of people in society. Characteristics and styles of visual arts that affect the lives of people in society. Characteristics and styles of visual arts that affect the lives of people in society. Characteristics and styles of visual arts works in learning centers or art exhibitions. Visual arts that reflect local culture and wisdom.


Topics	Activities	Score
	Drawing with colour pencils	
	Learn to use a shape designed to work	
Unit 1 My body	independently.	10
	- painting.	
	- Know and understand literature Thailand	
	Painting	
Unit 2 Cozy Home	- Learn to use a shape into the picture.	10
	- A visual representation of the various parts	
	of the shape drawing.	
	- The use of wood provides a beautiful	

Topics	Activities	Score
	photo.	
Unit 3Thai local goods	<ul> <li>Painting</li> <li>Learn to use a shape into the picture.</li> <li>A visual representation of the various parts of the shape drawing the worship time.</li> <li>Learn to use simple shapes, lines, shapes, contours.</li> </ul>	10
theory test	- Expressive painting depicts a light shadow. - test	20
integration	the action or process of integrating. - Integration of all groups	
affective domain	- affective domain	


## <u>Elements of art</u>


It is a natural element. Is a fundamental element of beauty. In the garden design. Need to understand the values and fundamentals of beauty. Can be used for harmony. Elements of art It consists of points, lines, colors, shapes, and shapes. Textures, patterns, and spaces.

1. **Point (point)** is the first point of seeing. By our feelings. No point, width, length, and depth are the smallest, indistinguishable. So the point stalled. No static and no direction. (Centralized) point is the initial element of the shape. The point is deterministic.



2. Lines (line) Lines are the basis of the structure of everything in the universe. The most important thing in designing things is that they are all composed of lines. The meaning of the word line is

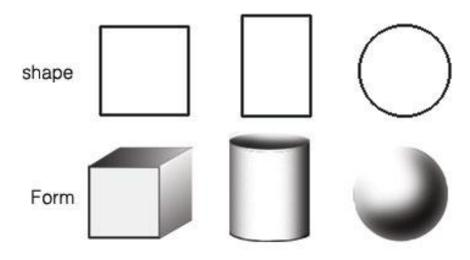




#### 3. Shape and shape

3.1 Shape And the curve is composed to form. The shape consists of two sides, the width and the long side called the two-dimensional shape, only the surface of the image only. No deep part The shape looks different.

3.2 Form means the structure of things consists of three sides: the sides, the long and the thick, and the three-dimensional shapes can be measured in size and volume. The shapes look different.




#### 4. texture (texture)

Skin texture refers to the appearance of the surface of things when exposed or touched, and then feel rough, fine, glossy, rugged, velvet, etc. The surface of the art. May be a natural skin type. Can be tangible, such as the surface of the sandpaper, orange skin or artificial skin. Which, when viewed, will feel rough or fine. But when touched, it must be turned into a smooth surface, such as synthetic materials that are made of wood, wood, stone surfaces.



#### 5. pattern (pattern)

Patterns in each thing are very different. There are natural patterns such as wood or man-made patterns, such as patterns on paper fabrics. Or patterns in texture, texture, texture on the sidewalk. These are the The creation of the pattern will create the surface to be popular according to the pattern of this pattern.



#### 6. colors (colors)

## COLOR FOR KIDS

Color is a natural phenomenon. Color is in the sunlight as a light wave. It is



visible when sunlight passes through the air vapor. The rainbow in the sky is 7 colors: red, orange, yellow, green, blue, violet, blue (indigo) and violet, or sunlight through the prism, it will also be colored as a rainbow.

- 7. Space or space. Gaps or periods have the following meanings:
  - Volume in shape eating space.
  - air around the shape
  - the distance between the shape (canal)



# Visual Art Vocabulary

A.C.

## Elements of Art

These are the basic elements that are used by Artists in creating Art; they are what you use to create an aesthetically pleasing work. When we make Art, we need to understand and apply these seven Elements of Art.



## Line

A mark made by a pointed tool such as a brush, pen or stick; a moving point.

## Shape

A flat, enclosed area that has two dimensions, length and width. Artists use both geometric and organic shapes.

## Color

Is one of the most dominant elements. It is created by light. There are three properties of color; Hue (name,) Value (shades and tints,) and Intensity (brightness.)

## Value

Degrees of lightness or darkness. The difference between values is called value contrast.

## Form

Objects that are three-dimensional having length, width and height. They can be viewed from many sides. Forms take up space and volume.

## Texture

Describes the feel of an actual surface. The surface quality of an object; can be real or implied.

## Space

Is used to create the illusion of depth. Space can be two-dimensional, three-dimensional, negative and/or positive.



## Art words





## Works Activities

## Practice ARTS

Topics	Activities	Score
Unit 1 wonderful human	Drawing with colour pencils	
	Learn to use a shape designed to	
	work independently.	10
	- painting.	
	- Know and understand literature	
	Thailand	

Guideline: Have students picture Fill the tree picture. With natural coloring.

Media Materials: 1. Black pencil 2. Eraser 3. Color pencil or Magic 4.

Fountain pen

1. Students draw pictures of playing Thai children and paint them beautifully.

2.Students draw housework activities. And paint them beautifully

Works title.....

title.....

3. Students draw favorite flowers and paint them beautifully.

## Works Activities

## Practice ARTS

Topics	Activities	Score
	Painting	
Unit 2 Cozy Home	- Learn to use a shape into the picture.	10
	- A visual representation of the various parts	
	of the shape drawing.	
	- The use of wood provides a beautiful	
	photo.	

#### 

Guideline: Have students picture Fill the tree picture. With natural coloring.

Media Materials: 1. Black pencil 2. Eraser 3. Color pencil or Magic 4. Fountain pen

4. students draw their dream playground and paint them beautifully.

5. Students draw energy-saving electric trains and paint them beautifully.

Works title.....

21

6.Students paint a picture of a dream house And paint them beautifully

## Works Activities

### Practice ARTS

Topics	Activities	Score
Unit 3Thai local goods	<ul> <li>Painting</li> <li>Learn to use a shape into the picture.</li> <li>A visual representation of the various parts of the shape drawing the worship time.</li> <li>Learn to use simple shapes, lines, shapes, contours.</li> <li>Expressive painting depicts a light shadow.</li> </ul>	10

Guideline: Have students picture Fill the tree picture. With natural coloring.

Media Materials: 1. Black pencil 2. Eraser 3. Color pencil or Magic 4.

Fountain pen

7.Students draw a picture of the food they like to eat. And paint them beautifully

8.Students draw a picture of the fruit that students love to eat. And paint them beautifully.

9.Students draw the sea. And paint them beautifully.

#### Student behavior assessment sheet

ltem	Skill	Quality level				
		1	2	3	4	5
1	The ability to communicate					
2	Thinking ability					
3	Problem solving ability					
4	Ability to use life skills					
5	5.The ability to use technology					

Evaluation criteria

Criteria for determining the quality level

1 level of quality improvement

2 levels of quality are fair

3 levels of good quality

4 levels of quality very good

5 levels of excellent quality

.....

Assessment teacher

#### Bibliography

สำนักวิชาการและมาตรฐานการศึกษา กระทรวงศึกษาธิการ. 2553. ตัวชี้วัดและสาระการเรียนรู้ กลุ่มสาระ การเรียนรู้ ตามหลักสูตรแกนกลางการศึกษาขั้นพื้นฐานพุทธศักราช 2551. พิมพ์ครั้งที่ 2. กรุงเทพมหานคร.

กระทรวงศึกษาธิการ. 2551. หลักสูตรแกนกลางการศึกษาขั้นพื้นฐาน พุทธศักราช 2551. กรุงเทพมหานคร : โรงพิมพ์ชุมนุมสหกรณ์การเกษตรแห่งประเทศไทย จำกัด.

Laura Payne, Julia Kelly .Title: ESSENTIAL PICASSO :Laura Payne, Julia Kelly] (Author)

Hazel Harrison .Art School: How to Paint & Draw: A Complete Course on Practical & Creative

Techniques Paperback – Hazel Harrison (Author)

Paul B. Davies .The Beginner's Guide to Drawing Cartoons Hardcover – by Paul B. Davies (Author) Bernadette Cvitkovic .Exploring Primary Art Book 5 Year 6: Bernadette Cvitkovic (Author)

https://www.thoughtco.com/thmb/vMn5zVRwYi3VU2qifM6n428GaXA=/768x0/filters:no\_upscale():max\_b

ytes(150000):strip\_icc():format(webp)/what-are-the-elements-of-art-182704\_FINAL-

9a30cee7896f4d3a9e078274851d5382.png

https://phonphimonbbcit58.files.wordpress.com/2015/08/e0b980e0b89be0b8a5e0b8b7e0b8ade0b881 e0b895e0b989e0b899e0b881e0b8b2e0b8a3e0b89ae0b8b9e0b8a3.jpg

https://www.google.com/search?q=%E0%B8%AA%E0%B8%B5&tbm=isch&ved=2ahUKEwion\_mQxon wAhXCvmMGHQd\_D8QQ2-

cCegQIABAA&oq=%E0%B8%AA%E0%B8%B5&gs\_lcp=CgNpbWcQAzIECCMQJzIECAAQEzIECAAQ EzIECAAQEzIECAAQEzIECAAQEzIECAAQEzIECAAQEzIECAAQEzIECAAQEzoCCAA6BAgAEB5Qg4o KWIKPCmD0mQpoAHAAeACAAdkBiAHcApIBBTAuMS4xmAEAoAEBqgELZ3dzLXdpei1pbWfAAQE&sc lient=img&ei=WxF9YOiFLsL9juMPh\_69oAw&bih=657&biw=1366&rlz=1C1CHBF\_enTH879TH879#imgr c=x0AdKWTXgAM\_vM&imgdii=6UH0ppKw1oxY2M



#### PROFILE

-. Training on development projects and criticizing research proposals for research funding from the fiscal year university income budget. 2015, between 15-16 August 2014 at the Royal Hills Golf Resort Castle Suites & Spa in Nakhon Nayok, organized by the Research and Suan Sunandha Rajabhat University.

-. Training Program conducted Account of Google Scholar and training, information, research articles and scholarly articles TCI SJR and SCOPUS organized by the Research and Suan Sunandha Rajabhat University.

-. Training and Development English faculty and staff, Suan Sunandha Rajabhat University Class 1 (English Language International Potential has: Development ) held on 2 March 2015 -On 2 April 2015 ,

#### CONTACT

Demonstration School Suan Sunantha Rajabhat University (Primary) 1 Uthong Nok Road, Samsen, Dusit, Bangkok 10300

PHONE 086-666-8155 LINE : 086 666 8155 E-MAIL : PAWINEE.SO@SSRU.AC.TH

#### WORK SLOGAN

The success of the organization is the goal of work.

#### Author biography

## MS.PAWINEE SORAWECH

#### Demonstration School of

#### Suan Sunandha Rajabhat University

Head of art learning subject group in primary school

#### EDUCATION

PhD University	2020	,Ph.D.Student at Suan Sunandha Rajabhat
Master's degree	2014	Suan Sunandha Rajabhat University
Bachelor's degree	1997	Rajabhat Suan Dusit Institute
diploma	1993	College ,Suan Sunandha
High school	1990	Surasak Montri School
Grade 1 - 6	1985	Wat Phraya Young School

#### SKILLS

- Knowledge and understanding of organizational quality management systems
- English language skills from international research presentations
- Computer skills in print media design and general document work
- Quality management lecturer The subject of quality indicator (KPI)
- Lecturer in teaching children's arts6. Participate in art exhibitions with invited organizations such as artists, Dharm a groups, etc.

#### WORK EXPERIENCE

- 1. Elementary school art teacher, years 1-6
- 2. Position head of art learning group
- 3. working at Suan Sunandha Rajabhat University